# DC HEALTH BENEFIT EXCHANGE AUTHORITY

# **Enrollment Summary**

As of March 6th, 2023

INDIVIDUAL ENROLLMENT	COVERED LIVES
Current Enrollment	14,547
Enrollment 1 Year Ago	14,985
CHANGE	-438

SHOP ENROLLMENT	GROUPS	COVERED LIVES
Current Enrollment	5,324	86,482
Enrollment 1 Year Ago	5,303	83,707
CHANGE	21	2,775

#### DC HEALTH BENEFIT EXCHANGE AUTHORITY 2023 Plan Selection Summary As of March 6th, 2023

## 2023 Plan Selection Data

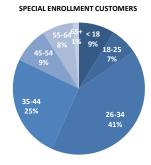
Plan Selection totals include all covered lives who selected plans for 2023, even those who did not end up paying their initial invoice.

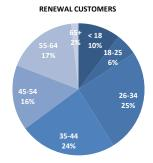
ТҮРЕ	COUNT	PERCENT	LAST YEAR	PERCENT
Auto Renewals	13,029	74%	14,880	77%
Active Renewals	1,369	8%	1,095	6%
New Customers	2,843	16%	2,020	10%
SEP	342	2%	Х	0%
TOTAL	17,583	100%	19,379	93%

START DATE	AUTO RENEWAL	ACTIVE RENEWAL	NEW CUSTOMER	SEP	TOTAL
January	13,029	1,121	1,745	21	15,916
February		186	712	43	941
March		62	386	234	682
April				43	43
May				1	1
June					0
July					0
August					0
September					0
October					0
November					0
December					0
TOTAL	13,029	1,369	2,843	342	17,583

AGE GROUPS	NEW	SEP	RENEWAL	TOTAL	NEW %	SEP %	RENEWAL %	TOTAL %
< 18	237	30	1,494	1,761	8%	9%	10%	10%
18-25	230	23	775	1,028	8%	7%	5%	6%
26-34	1,077	141	3,648	4,866	38%	41%	25%	28%
35-44	602	87	3,423	4,112	21%	25%	24%	23%
45-54	385	30	2,309	2,724	14%	9%	16%	15%
55-64	283	26	2,492	2,801	10%	8%	17%	16%
65+	29	5	257	291	1%	1%	2%	2%
TOTAL	2,843	342	14,398	17,583	100%	100%	100%	100%

# 55-64 55+ < 18 10% 1% 8% 18-25 45-54 14% 35-44 21% 26-34 21% 38%





METAL LEVEL	NEW	SEP	RENEWAL	TOTAL	NEW %	SEP %	RENEWAL %	TOTAL %
Platinum	368	40	2,648	3,056	13%	12%	18%	17%
Gold	697	94	3,835	4,626	25%	27%	27%	26%
Silver	663	88	3,461	4,212	23%	26%	24%	24%
Bronze	964	102	4,043	5,109	34%	30%	28%	29%
Catastrophic	151	18	411	580	5%	5%	3%	3%
TOTAL	2,843	342	14,398	17,583	100%	100%	100%	100%

## DC HEALTH BENEFIT EXCHANGE AUTHORITY 2023 Plan Selection Summary As of March 6th, 2023

RECEIVES APTC	NO	YES	TOTAL	% WITH APTC
January	12,906	2,765	15,671	18%
February	773	327	1,100	30%
March	562	199	761	26%
April	40	10	50	20%
May	1		1	0%
June				
July				
August				
September				
October				
November				
December				
TOTAL	14,282	3,301	17,583	19%

RECEIVES APTC	NO	YES	TOTAL	% WITH APTC
Auto Renewals	10,846	2,183	13,029	17%
Active Reneals	1,013	356	1,369	26%
New Customers	2,165	678	2,843	24%
SEP	258	84	342	25%
TOTAL	14,282	3,301	17,583	19%

CSR METAL LEVEL	TOTAL
Bronze	0
Silver	522
Gold	0
Platinum	0
TOTAL	522

# DC HEALTH BENEFIT EXCHANGE AUTHORITY 2023 Paid Summary As of March 6th, 2023

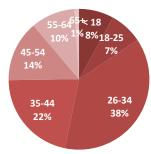
## 2023 Paid Covered Lives

Paid totals include all covered lives who are still paying their premium and receiving coverage.

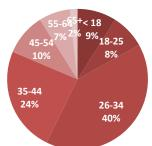
START DATE	AUTO RENEWAL	ACTIVE RENEWAL	NEW CUSTOMER	SEP	TOTAL
January	10,609	1,050	1,333	21	13,013
February		182	662	38	882
March		59	362	231	652
April					0
May					0
June					0
July					0
August					0
September					0
October					0
November					0
December					0
TOTAL	10,609	1,291	2,357	290	14,547

AGE GROUPS	NEW	SEP	RENEWAL	TOTAL	NEW %	SEP %	RENEWAL %	TOTAL %
< 18	188	26	1,286	1,500	8%	9%	11%	10%
18-25	179	23	640	842	8%	8%	5%	6%
26-34	887	117	2,749	3,753	38%	40%	23%	26%
35-44	509	70	2,838	3,417	22%	24%	24%	23%
45-54	330	28	2,014	2,372	14%	10%	17%	16%
55-64	240	21	2,191	2,452	10%	7%	18%	17%
65+	24	5	182	211	1%	2%	2%	1%
TOTAL	2,357	290	11,900	14,547	100%	100%	100%	100%

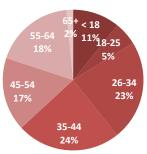
#### **NEW CUSTOMERS**



#### SPECIAL ENROLLMENT CUSTOMERS



## RENEWAL CUSTOMERS



METAL LEVEL	NEW	SEP	RENEWAL	TOTAL	NEW %	SEP %	RENEWAL %	TOTAL %
Platinum	314	32	2,240	2,586	13%	11%	19%	18%
Gold	595	84	3,214	3,893	25%	29%	27%	27%
Silver	573	81	2,841	3,495	24%	28%	24%	24%
Bronze	758	77	3,309	4,144	32%	27%	28%	28%
Catastrophic	117	16	296	429	5%	6%	2%	3%
TOTAL	2,357	290	11,900	14,547	100%	100%	100%	100%

# DC HEALTH BENEFIT EXCHANGE AUTHORITY 2023 Paid Summary As of March 6th, 2023

RECEIVES APTC	NO	YES	TOTAL	% WITH APTC
Auto Renewals	8,731	1,878	10,609	18%
Active Reneals	945	346	1,291	27%
New Customers	1,750	607	2,357	26%
Special Enrollments	214	76	290	26%
TOTAL	11,640	2,907	14,547	25%

RECEIVES APTC	NO	YES	TOTAL
January	10,377	2,401	12,778
February	726	309	1,035
March	537	197	734
April			
May			
June			
July			
August			
September			
October			
November			
December			
TOTAL	11,640	2,907	14,547

CSR METAL LEVEL	TOTAL	
Bronze	0	
Silver	453	
Gold	0	
Platinum	0	
TOTAL	453	