# DC HEALTH BENEFIT EXCHANGE AUTHORITY

# **Enrollment Summary**

As of September 11th, 2023

INDIVIDUAL ENROLLMENT	COVERED LIVES
Current Enrollment	13,994
Enrollment 1 Year Ago	14,466
CHANGE	-472

SHOP ENROLLMENT	GROUPS	COVERED LIVES
Current Enrollment	5,305	87,342
Enrollment 1 Year Ago	5,359	86,476
CHANGE	-54	866

#### DC HEALTH BENEFIT EXCHANGE AUTHORITY

#### 2023 Plan Selection Summary

As of September 11th, 2023

### 2023 Plan Selection Data

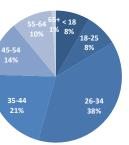
Plan Selection totals include all covered lives who selected plans for 2023, even those who did not end up paying their initial invoice.

ТҮРЕ	COUNT	PERCENT	LAST YEAR	PERCENT
Auto Renewals	13,027	65%	13,929	72%
Active Renewals	1,369	7%	1,185	6%
New Customers	2,843	14%	2,766	14%
SEP	2,842	14% 4,197		0%
TOTAL	20,081	100%	19,379	92%

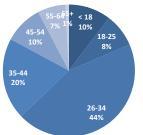
START DATE	AUTO RENEWAL	ACTIVE RENEWAL	NEW CUSTOMER	SEP	TOTAL
January	13,027	1,108	1,685	30	15,850
February		176	685	52	913
March		85	473	257	815
April				390	390
May				353	353
June				384	384
July				445	445
August				587	587
September				329	329
October				15	15
November					0
December					0
TOTAL	13,027	1,369	2,843	2,842	20,081

AGE GROUPS	NEW	SEP	RENEWAL	TOTAL	NEW %	SEP %	RENEWAL %	TOTAL %
< 18	236	294	1,494	2,024	8%	10%	10%	10%
18-25	229	233	772	1,234	8%	8%	5%	6%
26-34	1,078	1,259	3,647	5,984	38%	44%	25%	30%
35-44	603	569	3,420	4,592	21%	20%	24%	23%
45-54	384	268	2,312	2,964	14%	9%	16%	15%
55-64	284	195	2,494	2,973	10%	7%	17%	15%
65+	29	24	257	310	1%	1%	2%	2%
TOTAL	2,843	2,842	14,396	20,081	100%	100%	100%	100%

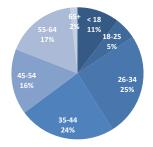
NEW CUSTOMERS







RENEWAL CUSTOMERS



METAL LEVEL	NEW	SEP	RENEWAL	TOTAL	NEW %	SEP %	RENEWAL %	TOTAL %
Platinum	372	418	2,636	3,426	13%	15%	18%	17%
Gold	686	675	3,841	5,202	24%	24%	27%	26%
Silver	661	693	3,453	4,807	23%	24%	24%	24%
Bronze	972	858	4,053	5,883	34%	30%	28%	29%
Catastrophic	152	198	413	763	5%	7%	3%	4%
TOTAL	2,843	2,842	14,396	20,081	100%	100%	100%	100%

# DC HEALTH BENEFIT EXCHANGE AUTHORITY

# 2023 Plan Selection Summary

# As of September 11th, 2023

RECEIVES APTC	NO	YES	TOTAL	% WITH APTC
January	12,449	2,624	15,073	17%
February	760	302	1,062	28%
March	613	228	841	27%
April	424	106	530	20%
May	372	113	485	23%
June	386	108	494	22%
July	431	126	557	23%
August	505	147	652	23%
September	300	71	371	19%
October	16	0	16	0%
November				
December				
TOTAL	16,256	3,825	20,081	19%

RECEIVES APTC	NO	YES TOTAL		% WITH APTC
Auto Renewals	10,837	2,190	13,027	17%
Active Reneals	1,012	357	1,369	26%
New Customers	2,186	657	2,843	23%
SEP	2,221	621 2,842		22%
TOTAL	16,256 3,825		20,081	19%

CSR METAL LEVEL	TOTAL
Bronze	0
Silver	636
Gold	0
Platinum	0
TOTAL	636

## DC HEALTH BENEFIT EXCHANGE AUTHORITY 2023 Paid Summary As of September 11th, 2023

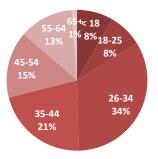
# 2023 Paid Covered Lives

Paid totals include all covered lives who are still paying their premium and receiving coverage.

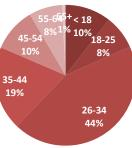
START DATE	AUTO RENEWAL	ACTIVE RENEWAL	NEW CUSTOMER	SEP	TOTAL
January	9,119	853	909	29	10,910
February		136	374	32	542
March		97	305	146	548
April				239	239
May				232	232
June				273	273
July				361	361
August				549	549
September				325	325
October				15	15
November					0
December					0
TOTAL	9,119	1,086	1,588	2,201	13,994

AGE GROUPS	NEW	SEP	RENEWAL	TOTAL	NEW %	SEP %	RENEWAL %	TOTAL %
< 18	132	232	1,124	1,488	8%	11%	11%	11%
18-25	124	172	547	843	8%	8%	5%	6%
26-34	533	964	2,185	3,682	34%	44%	21%	26%
35-44	339	425	2,438	3,202	21%	19%	24%	23%
45-54	243	222	1,822	2,287	15%	10%	18%	16%
55-64	198	169	1,930	2,297	12%	8%	19%	16%
65+	19	17	159	195	1%	1%	2%	1%
TOTAL	1,588	2,201	10,205	13,994	100%	100%	100%	100%

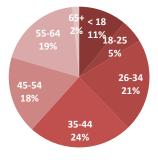
NEW CUSTOMERS







**RENEWAL CUSTOMERS** 



METAL LEVEL	NEW	SEP	RENEWAL	TOTAL	NEW %	SEP %	RENEWAL %	TOTAL %
Platinum	238	341	1,898	2,477	15%	15%	19%	18%
Gold	422	551	2,766	3,739	27%	25%	27%	27%
Silver	424	564	2,454	3,442	27%	26%	24%	25%
Bronze	447	604	2,845	3,896	28%	27%	28%	28%
Catastrophic	57	141	242	440	4%	6%	2%	3%
TOTAL	1,588	2,201	10,205	13,994	100%	100%	100%	100%

# DC HEALTH BENEFIT EXCHANGE AUTHORITY 2023 Paid Summary As of September 11th, 2023

RECEIVES APTC	NO	YES	TOTAL	% WITH APTC
Auto Renewals	7,489	1,630	9,119	18%
Active Reneals	793	293	1,086	27%
New Customers	1,149	439	1,588	28%
Special Enrollments	1,692	509	2,201	23%
TOTAL	11,123	2,871	13,994	26%

RECEIVES APTC	NO	YES	TOTAL
January	8,424	1,927	10,351
February	446	222	668
March	335	158	493
April	257	83	340
May	245	89	334
June	266	86	352
July	359	101	460
August	478	135	613
September	297	70	367
October	16	0	16
November			
December			
TOTAL	11,123	2,871	13,994

CSR METAL LEVEL	TOTAL	
Bronze	0	
Silver	466	
Gold	0	
Platinum	0	
TOTAL	466	